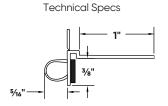


Super Seal-X

Many building codes have recently evolved to include requiring firestop materials around windows/mullions. With its flexible bubble gasket, Super Seal-X — a fire rated spin on Trim-Tex's acclaimed Super Seal Tear Away® L Bead — is the cleanest, quickest way to seal off windows from the spread of fire, smoke and sound. Available in two colors, pink and black, to suit a variety of needs.

Installation Guide



Scan Below for Installation Video



Before Installation:

Ensure there is a ¼" gap between the drywall edge and adjacent surface. Measure, cut and dry fit the bead.

Step 1:

Coat the bead with Trim-Tex 847 Spray Adhesive.

Step 2:

Press the bead in place, applying pressure to the mud legs.

Step 3:


Staple every 6"-8" using ½" staples.

Step 4:


Finish with drywall compound. Remove tear-off strips prior to sanding.



Step 1:



Step 2:



Step 3:



Step 4:

